Sharp transition towards shared vocabularies in multi-agent systems

Andrea Baronchelli¹, Maddalena Felici¹, Vittorio Loreto¹, Emanuele Caglioti² and Luc Steels^{3,4}

- 1 Dipartimento di Fisica, Università 'La Sapienza' and SMC-INFM, Piazzale Aldo Moro 2, 00185 Roma, Italy
- 2 Dipartimento di Matematica, Università 'La Sapienza', Piazzale Aldo Moro 2, 00185 Roma, Italy
- ³ VUB AI Lab, Brussels, Belgium
- ⁴ Sony Computer Science Laboratory, Paris, France

E-mail: Andrea.Baronchelli@roma1.infn.it, madifelici@yahoo.it, Vittorio.Loreto@roma1.infn.it, caglioti@mat.uniroma1.it and steels@vub.ac.be

Received 26 May 2006 Accepted 30 May 2006 Published 23 June 2006

Online at stacks.iop.org/JSTAT/2006/P06014 doi:10.1088/1742-5468/2006/06/P06014

Abstract. What processes can explain how very large populations are able to converge on the use of a particular word or grammatical construction without global coordination? Answering this question helps to understand why new language constructs usually propagate along an S-shaped curve with a rather sudden transition towards global agreement. It also helps to analyse and design new technologies that support or orchestrate self-organizing communication systems, such as recent social tagging systems for the web. introduces and studies a microscopic model of communicating autonomous agents performing language games without any central control. We show that the system undergoes a disorder/order transition, going through a sharp symmetry breaking process to reach a shared set of conventions. Before the transition, the system builds up non-trivial scale-invariant correlations, for instance in the distribution of competing synonyms, which display a Zipf-like law. These correlations make the system ready for the transition towards shared conventions, which, observed on the timescale of collective behaviours, becomes sharper and sharper with system size. This surprising result not only explains why human language can scale up to very large populations but also suggests ways to optimize artificial semiotic dynamics.

Keywords: interacting agent models, scaling in socio-economic systems, stochastic processes, new applications of statistical mechanics

Contents 1. Introduction 2. The naming game 2. Phenomenology 4. Network analysis 5. Discussion and conclusions Acknowledgments References 11

1. Introduction

Bluetooth, blogosphere, ginormous, greenwash, folksonomy. Lexicographers have to add thousands of new words to dictionaries every year and revise the usage of many more. Although precise data are hard to come by, lexicographers agree that there is a period in which novelty spreads and different words compete, followed by a rather dramatic transition after which almost everyone uses the same word or construction [1]. This 'semiotic dynamics' has lately become of technological interest because of the sudden popularity of new web-tools (such as del.icio.us or www.flickr.com) which enable human web-users to self-organize a system of tags and that way build up and maintain social networks and share information. Tracking the emergence of new tags shows similar phenomena of slow spreading followed by sudden transitions in which one tag overtakes There is currently also a growing number of experiments where artificial software agents or robots bootstrap a shared lexicon without human intervention [2,3]. These applications may revolutionize search in peer-to-peer information systems [4] by orchestrating emergent semantics [5] as opposed to relying on designer-defined ontologies such as in the semantic web [6]. They will be needed when we send groups of robots to deal autonomously with unforeseeable tasks in largely unknown environments, such as in the exploration of distant planets or deep seas, hostile environments, etc. By definition it will not be possible to define all the needed communication conventions and ontologies in advance and robots will have to build up and negotiate their own communication systems, situated and grounded in their ongoing activities [7]. Designers of emergent communication systems want to know what kinds of mechanism need to be implemented so that the artificial agents effectively converge towards a shared communication system and they want to know the scaling laws to see how far the technology will carry.

2. The naming game

Some of the earlier work on studying the emergence of communication conventions has adopted an evolutionary approach [8]–[15]. Roughly speaking, the degree to which an

agent's vocabulary is similar to that of others is considered to determine its reproductive fitness, new generations inherit some features from their parents (vocabularies, possibly with errors due to their transmission, or learning strategies), and natural selection drives the population towards convergence. Here we are interested however in phenomena that happen on a much more rapid timescale, during the life-span of agents and without the need for successive generations. All agents will be considered peers that have the right to invent and negotiate language use [16, 17]. We introduce and study a microscopic model of communicating agents, inspired by the so-called naming game [17], in which agents have only local peer-to-peer interactions without central control or fitness-based selection, but nevertheless manage to reach a global consensus. There can be a flux in the population, but generation change is not necessary for reaching coherence. Peer-to-peer emergent linguistic coherence has also recently been studied in [18], focusing on how a population selects among a set of possible grammars already known to each agent, whereas here we investigate how conventions may develop from scratch as a side-effect of situated and grounded communications. The naming game model to be studied here uses as little processing power as possible and thus establishes a lower bound on cognitive complexity and performance. In contrast with other models of language self-organization, agents do not maintain information about the success rate of individual words and do not use any intelligent heuristics like choice of best word so far or cross-situational learning. We want to understand how the microscopic dynamics of the agent interactions can nevertheless give rise to global coherence without external intervention.

The naming game is played by a population of N agents trying to bootstrap a common vocabulary for a certain number M of individual objects present in their environment, so that one agent can draw the attention of another one to an object, e.g. to obtain it or converse further about it. The objects can be people, physical objects, relations, web sites, pictures, music files, or any other kind of entity for which a population aims at reaching a consensus as far their naming is concerned. Each player is characterized by his inventory, i.e. the word-object pairs he knows. All the agents have empty inventories at time t=0. At each time step $(t=1,2,\ldots)$ two players are picked at random and one of them plays as speaker and the other as hearer. Their interaction obeys the following rules (see figure 1):

- the speaker selects an object from the current context;
- the speaker retrieves a word from its inventory associated with the chosen object, or, if its inventory is empty, invents a new word;
- the speaker transmits the selected word to the hearer;
- if the hearer has the word named by the speaker in its inventory and that word is associated with the object chosen by the speaker, the interaction is a success and both players maintain in their inventories only the winning word, deleting *all* the others;
- if the hearer does not have the word named by the speaker in its inventory, the interaction is a failure and the hearer updates its inventory by adding an association between the new word and the object.

This model makes a number of assumptions. Each player can in principle play with all the other players, i.e. there is no specific underlying topology for the structure of the interaction network. So the game can be viewed as an infinite dimension (or 'mean field')

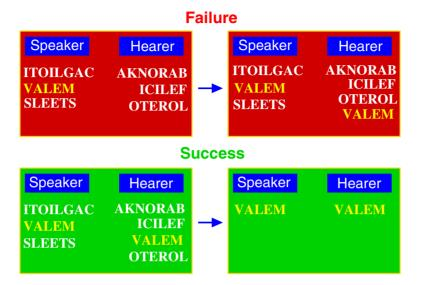


Figure 1. Inventory dynamics: examples of the dynamics of the inventories in a failed and a successful game, respectively. The speaker selects the word highlighted in yellow. If the hearer does not possess that word he includes it in his inventory (top). Otherwise both agents erase their inventories, only keeping the winning word.

naming game (an almost realistic situation thanks to the modern communication networks). Second, we assume that the number of possible words is so huge that the probability that two players invent the same word at two different times for two different objects is practically negligible (this means that homonymy is not taken into account here) and so the choice dynamics among the possible words associated with a specific object are completely independent. As a consequence, we can reduce, without loss of generality, the environment as consisting of only one single object (M = 1). In this perspective it is interesting to note that Komarova and Niyogy [13] have formally proven, adopting an evolutionary game theoretic approach, that languages with homonymy are evolutionary unstable. On the other hand, it is commonly observed that human languages contain several homonyms, while true synonyms are extremely rare. In [13] this apparent paradox is resolved noting that if we think of 'words in a context', homonymy does indeed disappear from human languages, while synonymy becomes much more relevant. These observations also match perfectly with our third assumption, according to which speaker and hearer are able to establish whether the game was successful by subsequent action performed in a common environment. For example, the speaker may refer to an object in the environment he wants to obtain and the hearer then hands the right object. If the game is a failure, the speaker may point or get the object himself so that it is clear to the hearer which object was intended.

3. Phenomenology

The first property of interest is the time evolution of the total number of words owned by the population $N_{\rm w}(t)$, of the number of different words $N_{\rm d}(t)$, and of the success rate S(t). In figure 2 we report these curves averaged over 3000 runs for a population of

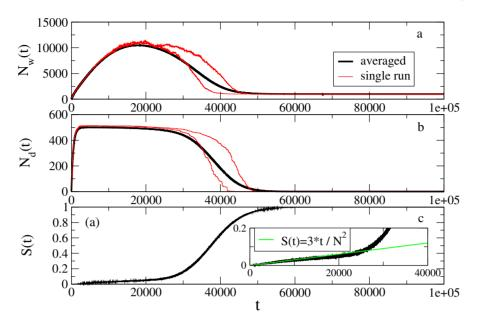


Figure 2. Temporal evolution: we report here time evolution curves of a naming game played by N=1000 agents. Without loss of generality (see text) we consider M=1 objects. Bold curves are obtained averaging 3000 runs, while the light ones are obtained by a single run. (a) Total number of words in the system $N_{\rm w}(t)$ versus t (t here denotes the number of games played); (b) number of different words in the system $N_{\rm d}(t)$, whose average maximum is N/2; (c) success rate S(t), calculated by assigning unity to a successful interaction and zero to a failure and averaging over many realizations. In the inset it is shown that, up to the disorder/order transition, the success rate is well described by the relation $S(t)=3t/N^2$.

N=1000 agents, along with two examples of single run curves. It is evident that single runs originate quite irregular curves. We assume in these simulations that only two agents interact at each time step, but the model is perfectly applicable to the case where any number of agents interact simultaneously.

Clearly, the system undergoes spontaneously a disorder/order transition to an asymptotic state where global coherence emerges, i.e. every agent has the same word for the same object. It is remarkable that this happens starting from completely empty inventories for each agent. The asymptotic state is one where a word invented during the time evolution took over with respect to the other competing words and imposed itself as the leading word. In this sense the system spontaneously selects one of the many possible coherent asymptotic states and the transition can thus be seen as a symmetry breaking transition.

The key question now is whether one can prove that this transition will always take place and on what timescale. For our model, it is easy to prove that an absorbing state will be eventually reached with unit probability. Here an absorbing state is a state in which all the agents have only one word, the same for the whole population. The proof is straightforward. In fact from any possible state there is always a non-zero probability to reach an absorbing state in, for instance, 2(N-1) interactions. A possible

sequence is as follows. A given agent speaks twice with all the other N-1 agents using always the same word (say A). After these 2(N-1) interactions all the agents have only the word A. Denoting with p the probability of the sequence of 2(N-1) steps, the probability that the system has not reached an absorbing state after 2(N-1) iterations is smaller than or equal to (1-p). Therefore, iterating this procedure, the probability that, starting from any state, the system has not reached an absorbing state after 2k(N-1)iterations is smaller than $(1-p)^k$, which vanishes exponentially with k. This very general argument, anyway, does not give any idea about how and on what timescale the absorbing state is reached. Alternatively, one can define the overlap state function as $O = (2/N(N-1)) \sum_{i>j} (|a_i \cap a_j|/|a_i||a_j|)$, where a_i is the *i*th agent's inventory, whose size is $|a_i|$, and $|a_i \cap a_j|$ is the number of words in common between a_i and a_j . The overlap function monitors the level of lexical coherence in the system. Averaged over several runs, it always shows, numerically, a growth with time, i.e. $\langle O(t+1) \rangle > \langle O(t) \rangle$. On the other hand, looking at the single realization, this function grows almost always, i.e. $\langle O(t+1) \rangle > O(t)$ except for a set a very rare configurations whose statistical weight is negligible. This monotonicity combined with the fact that the overlap function is bounded, i.e. O(t) < 1, strongly supports that the system will indeed reach a final coherent state, but a formal proof is still lacking. This is consistent with the fact that the coherent state is the only state stable under the dynamical rules of the model. The more challenging question then concerns under what scaling conditions convergence is reached.

We can distinguish three phases in the behaviour of the system, compatible with the S-shaped curve typically observed in the spreading of new language conventions in human populations [1, 19, 20]. Very early, pairs of agents play almost uncorrelated games and the number of words hence increases over time as $N_{\rm w}(t)=2t$, while the number of different words increases as $N_{\rm d}(t)=t$. In this phase one can look at the system as a random graph where pairs of agents are connected if they have a word in common. Because two players always have the same word after a failed game, each failure at this stage corresponds to adding an edge to the graph. This fixes a timescale of order $t \sim N$ to establish a giant component in the network [21] and for sure after a time of the order of $t \sim N \log N$ there will be, in the thermodynamic limit $(N \to \infty)$, only the giant component surviving [22].

Then the system enters a second stage in which it starts building correlations (i.e. multiple links connecting agents who have more than one word in common) and collective behaviour emerges. We see in the simulations (see inset of figure 1(c)) that the rate of success S(t) in this stage increases as $S(t) \simeq 3t/N^2$ and we have been able to show analytically why this is the case⁵.

In this paper, we focus on the third stage, when the disorder/order transition takes place. It occurs close to the time when $N_{\rm w}(t)$ reaches its maximum. Although one might assume intuitively that the transition towards global coherence is gradual, we see in fact a sudden transition towards a consensus, and, even more remarkably, the transition gets steeper and steeper as the population size increases. This is important because it shows that the system scales up to large populations.

Timescales. In order to better see this phenomenon and then understand why it is the case, we first look more carefully at the timescales involved in the process, specifically how the observables of the system scale with the size N of the population. Figure 3(a)

⁵ Details will be reported elsewhere.

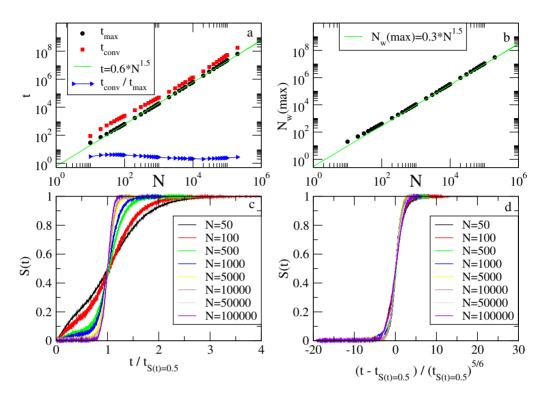


Figure 3. Scaling relations: (a) scaling of the time where the total number of words reaches a maximum (t_{max}) as well as of the convergence times (t_{conv}) with the population size N. Both curves exhibit a power law behaviour with exponent 3/2. Statistical error bars are not visible on the scale of the graph. An interesting feature emerges from the ratio between convergence and maximum times, which exhibits a peculiar oscillating trend on the logarithmic scale (mainly due to convergence times oscillations). (b) Scaling of the maximum number of words that the system stores during its evolution with the population size N. The curve exhibits a power law behaviour with exponent 3/2. Statistical error bars are not visible on the scale of the graph. It must be noted that the values represent the average peak height for each size N, and this value is larger than the peak of the average curve. (c) Curves of the success rate S(t) are reported for various system sizes. The time is rescaled as $t \to (t/t_{S(t)=0.5})$ so the crossing of all the lines at $t/t_{S(t)=0.5}=1$ is an artifact. The increase of the slope with system size is evident, showing that the disorder/order transition becomes faster and faster for large systems, when the dynamics is observed on the system timescale $N^{3/2}$. The form of the rescaling has been chosen in order to take into account the deviations from the pure power law behaviour in the scaling of t_{conv} , rescaling each curve with a self-consistent quantity $(t_{S(t)=0.5})$. (d) Bottom right: success rate S(t) for various system sizes. The curves collapse well after time rescaling $t \to (t - t_{S(t)=0.5})/(t_{S(t)=0.5}^{2/3})^{5/4}$, indicating that the characteristic time of the disorder/order transition scales as $N^{5/4}$.

shows the scaling of the peak and convergence times of the total number of words with N. Both curves exhibit a power law behaviour⁶ with an exponent 3/2. The distributions for peak and convergence times, for a given size N, are not Gaussian but fit well with the Weibull extreme value distribution [23] (data not shown).

The scaling of the maximum number of words $N_{\rm w}(t_{\rm max})$ is clearly governed by a power law distribution $N_{\rm w}(t_{\rm max}) \sim N^{3/2}$ as well, as shown in figure 3(b). Here is how the exponent can be understood using scaling arguments. We assume that, at the maximum, the average number of words per agent scales as N^{α} , with α unknown. Then it holds that

$$\frac{\mathrm{d}N_{\mathrm{w}}(t)}{\mathrm{d}t} \propto \frac{1}{cN^{\alpha}}(1-q) - \frac{q}{cN^{\alpha}}2cN^{\alpha},\tag{1}$$

where, following the model rules, $1/cN^{\alpha}$ is the probability for the speaker to play a specific word. q is the probability that the hearer possesses the word played by the speaker, which can be estimated as $(cN^{\alpha}/N/2)$ (N/2) being the number of different words). This is a mean-field assumption since one neglects the correlations among the inventories and one assumes that the probability for an agent to possess a given word is word independent and is proportional to the number of words in the agent's inventory. So the two terms are the gain term (in the case of a failed game) and a loss term (in the case of a successful game) respectively where $2cN^{\alpha}$ (strictly speaking $2(cN^{\alpha}-1)$) words are removed from the inventories.

Imposing $dN_w(t)/dt = 0$ one gets $\alpha = 1/2$. Exploiting the relation $S(t) \simeq 3t/N^2$ pointed out earlier and valid also at the peak, one can predict the scaling of peak time as $t_{\rm max} \sim N^{3/2}$.

Summarizing, we have a first timescale of order N where the system performs uncorrelated language games and the invention process takes place. It follows the much more interesting timescale $N^{3/2}$, which is the timescale for collective behaviours in the system, i.e. the timescale over which the multi-agent system collectively builds correlations and performs the spontaneous symmetry breaking transition.

Figure 3(c) reports success rate curves, S(t), for different population sizes, all rescaled according to a transformation equivalent to $t \to t/N^{3/2}$ (see figure caption for details on the rescaling). It is immediately clear that the qualitative behaviour of these curves, when observed on the collective timescale $N^{3/2}$, changes with system size N. In particular the transition between a regime of scarce or absent communication, $S(t) \simeq 0$, and a situation of efficient communication, $S(t) \simeq 1$, i.e. the disorder/order transition, tends to become steeper and steeper when the population size increases. In order to explain this phenomenon we need to look at what happens slightly before the transition.

4. Network analysis

We first investigate the behaviour of agent inventories and single words at the microscopic level. Since each agent is characterized by its inventory, a first interesting aspect to investigate is the time evolution of the fraction of players having an inventory of a given size. A nontrivial phenomenon emerges in the fraction of players with only one word (data

⁶ Slight deviations from a pure power law behaviour are observed for the scaling of the convergence time. These deviations exhibit a log-periodic behaviour and deserve further investigations.

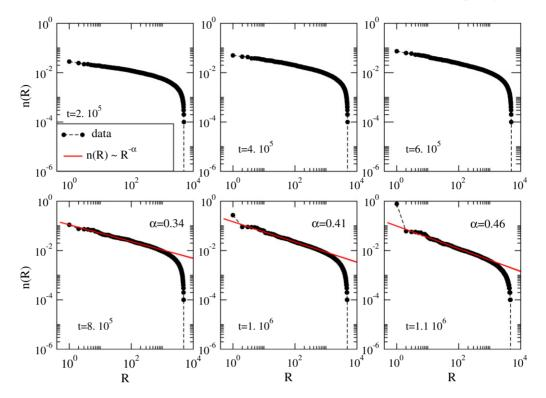


Figure 4. Single word ranking: the ranking of single words is presented for different times for a population size of $N=10^4$. The histograms are progressively well described by a power law function. For times close to convergence the most popular word (i.e. that ranked as first) is no longer part of the power law trend and the whole distribution should be described with equation (3).

not shown). At the beginning, this fraction grows since each player has only one word after his first interaction, then it decreases, because the first interactions are usually failures and agents store the new word they encounter, and eventually it grows again until the moment of convergence when all the players have the same unique word. So, the histogram of the number of agents versus their inventory sizes k is a valuable description of the system at a given time. In particular, slightly before the convergence, the normalized distribution p(k) deviates from a relatively flat structure to exhibit a power law behaviour. We can therefore write

$$p(k) \sim k^{-\beta} f(k/\sqrt{N}) \tag{2}$$

with a cut-off function f(x) = 1 for $x \ll 1$ and f(x) = 0 for $x \gg 1$. From simulations it turns out that $\beta \simeq 7/6$.

We now turn to an analysis of the single words themselves. In figure 4 the different words are ordered according to their popularity so that the ranking of the most common single word is 1. During the first two stages, the distribution of the words can be described with a power law. However, approaching the transition, the first ranked single word starts to become more and more popular, while all the other words are power law distributed with an exponent α which changes over time (reminiscent of Zipf's law [24] and consistent with Polya's urn and other recent approaches [25]). Concretely, the global distribution

for the fraction of agents possessing the R-ranked word, n(R), can be described as

$$n(R) = n(1)\delta_{R,1} + \frac{N_{\rm w}/N - n(1)}{(1-\alpha)((N/2)^{1-\alpha} - 2^{1-\alpha})}R^{-\alpha}f\left(\frac{R}{N/2}\right),\tag{3}$$

where the normalization factors have been obtained imposing that $\int_1^\infty n(R) dR = N_{\rm w}/N$. On the other hand from equation (2) one gets, by a simple integration, $N_{\rm w}/N \sim N^{1-\beta/2}$, which gives $n(R)|_{R>1} \sim (1/N^{\beta/2-\alpha})R^{-\alpha}f(R/N/2)$. This implies that in the thermodynamic limit N(1), i.e. the number of players with the most popular word, is a finite fraction of the whole population (a feature reminiscent of the Bose–Einstein condensation [26]).

To explain why the disorder/order transition becomes steeper and steeper in the thermodynamic limit, we must investigate the dynamics that leads to the state where all agents have the same unique word. In other words, we need to understand how the network of agents, where each word is represented by a fully connected clique⁸, reaches its final state of a fully connected graph with only single links. A successful interaction determines the removal of a node from all the cliques corresponding to the deleted words of the two agents, while a failure causes the increment of an element of the clique corresponding to the uttered word. Combining this view of the population as a network with the fact that the spreading of the most popular word exceeds that of less common ones, we see that evolution towards convergence proceeds in a multiplicative fashion, pushing further the popularity of the most common word while decreasing that of the others. An interaction in which the most common word is played will more likely lead to success, and hence the clique corresponding to the most common word will tend to increase, while other cliques will lose nodes. To put this argument on a formal footing, we can conveniently assume that just before the transition all agents already know the most popular word. Thus, we have only to determine how the number of links deleted after a successful interaction, $M_{\rm d}$, scales with N, so that we can estimate the rate at which the smaller cliques disappear from the network. It holds that

$$M_{\rm d} = \frac{N_{\rm w}}{N} \int_2^\infty n^2(R) N \, dR \sim N^{3 - (3/2)\beta}$$
 (4)

where the product between the average number of words of each agents (i.e. the average number of cliques involved in each reduction process), $N_{\rm w}/N$, the probability of having a word of rank R (i.e. the probability that the corresponding clique is involved in the reduction process), n(R), and the number of agents that have that word (i.e. the size of the clique), n(R)N, is integrated starting from the first deletable word (the second most popular). From simulations we have that $\beta \simeq 7/6$ so that $M_{\rm d} \sim N^{5/4}$ and the ratio $M_{\rm d}/N^{3/2} \sim N^{-(3/2)(\beta-1)} = N^{-1/4}$ goes to zero for large systems. This explains the greater slope, on the system timescale, of the success rate curves for large populations (figure 3(c)). In figure 3(d) the time is rescaled as $t \to (t-{\rm constant}N^{3/2})/N^{5/4}$ (see the figure caption for more details on the precise scaling), and the different S(t) curves indeed collapse well.

⁷ We substituted the discrete sums with integrals, an approximation valid in the limit of large systems.

⁸ I.e. a subset of three or more nodes, with all possible links present.

5. Discussion and conclusions

In this paper we have introduced and studied a model of communication which does not rely on generational transmission (genetic or cultural) for reaching linguistic coherence but on self-organization. The model defines the microscopic behaviour of the agents and is therefore directly implementable and thus applicable for building emergent communication systems in artificial multi-agent systems. We showed that the model exhibits the same phenomena as observed in human semiotic dynamics, namely a period of preparation followed by a rather sharp disorder/order transition. We have identified the different timescales involved in the process, both for individual and collective behaviours. We have explained this dynamics by observing a build-up of non-trivial dynamical correlations in the agents' inventories, which display a Zipf-like distribution for competing synonyms, until a specific word breaks the symmetry and imposes itself very rapidly in the whole system.

The naming game model studied here is as simple as possible. One can imagine more intelligent and hence more realistic strategies and the invention and learning may involve much more complex forms of language, but that would make the present theoretical analysis less clear. By focusing on few and simple rules, we have been able to identify the main ingredients to describe how the population develops a shared and efficient communication system. The good news, from the viewpoint of applications, like emergent communication systems in populations of software agents, is that a well chosen microscopic behaviour allows a scale-up to very large populations.

Acknowledgments

We thank A Barrat, L Dall'Asta, C Cattuto, R Ferrer i Cancho, A Vulpiani for interesting discussions and a critical reading of the manuscript. This research has been partly supported by the ECAgents project funded by the Future and Emerging Technologies program (IST-FET) of the European Commission under the EU RD contract IST-1940. The information provided is the sole responsibility of the authors and does not reflect the Commission's opinion. The Commission is not responsible for any use that may be made of data appearing in this publication.

References

- [1] Lass R, 1997 Historical Linguistics and Language Change (Cambridge: Cambridge University Press)
- [2] Steels L, The synthetic modeling of language origins, 1997 Evol. Commun. 1 1
- [3] Kirby S, Natural language from artificial life, 2002 Artif. Life 8 185
- [4] Steels L, The origins of ontologies and communication conventions in multi-agent systems, 1998 Auton. Agents Multi-Agent Syst. 1 169
- [5] Staab S, Emergent semantics, 2002 IEEE Intell. Syst. 17 78
- [6] Berners-Lee T, Hendler J and Lassila O, The semantic web, 2001 Sci. Am. 2001 (May)
- [7] Steels L, Evolving grounded communication for robots, 2003 Trends Cognit. Sci. 7 308
- [8] Hurford J, Biological evolution of the Saussurean sign as a component of the language acquisition device, 1989 Lingua 77 187
- [9] Oliphant M and Batali J, Learning and the emergence of coordinated communication, 1997 Center for Research on Language Newsletter 11 1
- [10] Nowak M A and Krakauer J D, The evolution of language, 1999 Proc. Nat. Acad. Sci. 96 8028
- [11] Nowak M A, Plotkin J B and Krakauer J D, The evolutionary language game, 1999 J. Theor. Biol. 200 147
- [12] Nowak M A, Komarova N L and Niyogi P, Evolution of universal grammar, 2001 Science 291 114

- [13] Komarova N L and Niyogi P, Optimizing the mutual intelligibility of linguistic agents in a shared world, 2004 Artif. Intell. 154 1
- [14] Niyogi P and Berwick R, Evolutionary consequences of language learning, 1997 Linguistics Philosophy 20 697
- [15] Smith K, Kirby S and Brighton H, Iterated learning: a framework for the emergence of language, 2003 Artif. Life 9 371
- [16] Hutchins E and Hazlehurst B, How to invent a lexicon: the development of shared symbols of interaction, 1995 Artificial Societies: The Computer Simulation of Social Life ed N Gilbert and R Conte (London: UCL Press)
- [17] Steels L, A self-organizing spatial vocabulary, 1995 Artif. Life J. 2 319
- [18] Matsen F and Nowak M A, Win-stay, lose-shift in language learning from peers, 2004 Proc. Nat. Acad. Sci. 101 18053
- [19] Best K H, Spracherwerb, Sprachwandel und Wortschatzwachstum in Texten. Zur Reichweite des Piotrowski-Gesetzes, 2003 Glottometrics 6 9
 - Best K H, And Der Zuwachs der Wrter auf -ical im Deutschen, 2002 Glottometrics 2 11
- [20] Körner H, Der Zuwachs der Wrter auf -ion im Deutschen, 2002 Glottometrics 2 82
- [21] Bollobas B, The evolution of random graphs, 1984 Trans. Am. Math. Soc. 286 257 Kolchin V F, On the behavior of a random graph near a critical point, 1986 Theory Probab. Appl. 31 439 Luczak T, Components behavior near the critical point of the random graph process, 1990 Random Struct. Algorithms 1 287
- [22] Burton R M and Keane M, Density and uniqueness in percolation, 1989 Commun. Math. Phys. 121 501
- [23] Gumbel E J, 1958 Statistics of Extremes (New York: Columbia University Press)
- [24] Zipf G K, 1932 Selective Studies and the Principle of Relative Frequency in Language (Cambridge, MA: Harvard University Press)
- [25] Johnson N and Kotz S, 1977 Urn Model and Their Applications: An Approach to Modern Discrete Probability Theory (New York: Wiley)
 - For recent results see: Ferrer i Cancho R and Servedio V D P, Can simple models explain Zipf's law in all cases?, 2005 Glottometrics 11 1
 - Chung F, Handjani S and Jungreis D, Generalizations of Polya's urn problem, 2003 Ann. Combin. 7 141
- [26] See Bialas P, Burda Z and Johnston D, Condensation in the Backgammon model, 1997 Nucl. Phys. B 493 505 and references therein